





INNER

MY RESILIENCE WORKBOOK

Written by
Tzivy Reiter, LCSW
Naomi L. Baum, PhD

Creative direction and illustration by Esty Raskin

Published by Ohel Children's Home and Family Services

Copyright © 2023 Ohel Children's Home and Family Services

All rights reserved, including the right to reproduce this publication or portions thereof in any form whatsoever.



ABOUT THE AUTHORS



TZIVY REITER, LCSW is the

Director of Children's and Trauma Services at Ohel. Tzivy is a specialist in children's mental health, early childhood development, bereavement, trauma and disaster mental health. She has intervened in local and national disasters including 9/11, hurricanes, wildfires, and mass shootings. She believes social-emotional skills are a prerequisite for optimal learning and has lectured in dozens of classrooms on promoting resilience and social-emotional skills in children. She co-created My Covid-19 Resilience Workbook, used by 10,000 children during the pandemic, and was named a mental health hero during Covid

by the NYC Mayor's Office of Community Mental Health. Tzivy recently co-authored a book for preschool children with Naomi Baum, I Feel That Way and That's Okay!, and an accompanying Teacher's Guide. She is bringing these resilience building resources to new communities under Ohel's recently established Kestenbaum Family International Services for Children. Tzivy writes a blog for Psychology Today, "The Resilient Parent," and frequently writes about work/life balance. She is the author of Briefcases & Baby Bottles: The Working Mother's Guide to Nurturing a Jewish Home. Tzivy can be reached at OhelResilience@ohelfamily.org.

NAOMI L. BAUM, PH.D. is a

psychologist who consults both in Israel and internationally in the field of trauma and resilience. She has a private practice where she sees clients both in person and virtually. Naomi is the author of My Resilience Workbook, the forerunner of the current Resilience Workbook, which was originally published in Hebrew in 2008, and then translated to English, Arabic, French, Spanish, Nepalese, and Amharic and used all over the world in post disaster and post traumatic environments. Dr. Baum created the Building Resilience Intervention (BRI), an evidence-based resilience model that has been applied widely in Israel and abroad. She is the author of professional articles

on resilience building and trauma as well several books, including her newest book, co-authored with Tzivy Reiter, I Feel that Way and That's Okay!, a preschool book for children. Her most recent adult book is ISRESILIENCE: What Israelis Can Teach the World, published by Gefen, and a workbook on mourning currently available in Hebrew. She has written books about cancer as well as grief and bereavement. Most of her books are available on Amazon. Naomi is a student and instructor of Qigong, a meditative form of movement based on the principles of Chinese medicine. She lives with her husband in Israel, is mother of seven, and grandmother of twenty five. Her website is www.naomibaum.com.

The authors extend their heartfelt appreciation to Ohel's amazing team of professionals, who played a crucial role in the creation of this workbook. Their invaluable contributions, suggestions and ideas helped make this project a reality:

Laura Bart Cheryl Chernofsky Irina Derkacheva Raizel Keilson David Leibtag Carly Namdar Bracha Rupp Faigie Turner

ABOUT

Inner Space: My Resilience Workbook is a project of Ohel Kestenbaum Family International Children's Services.

Ohel Kestenbaum Services provides resilience-building programs to children and schools in New York, across the United States, and around the world.

Ohel has provided transformative social services and mental health services for more than 50 years. Beginning as a foster care agency for Jewish children in New York, today Ohel cares for thousands of individuals through a broad range of programs including mental health services, housing and programs for people with developmental and psychiatric disabilities, older adult services, and outpatient counseling for everyday people with everyday problems. Ohel's Camp Kaylie welcomes children of all abilities to a summer of inclusive fun. Ohel Zachter Family National Trauma Center provides crisis response and support for trauma to communities nationwide.





WELCOME TO

MY RESILIENCE WORKBOOK

This workbook will take you on a journey through a galaxy of emotions! Are you ready to blast off on a mission that will teach you about resilience and help you become a more confident space explorer?

WHAT IS RESILIENCE?

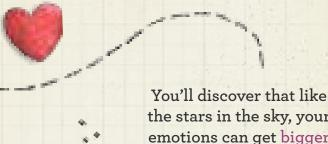
Resilience is a super cool and important word that means being able to bounce back when things don't go quite as planned. It's like having an astronaut suit that protects you from space rocks and helps you keep exploring the galaxy, even when things get bumpy!

WHAT IS INNER SPACE?

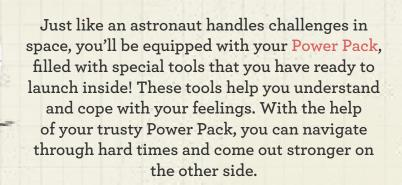
INNER SPACE REFERS TO THE THOUGHTS AND FEELINGS INSIDE YOU.



This workbook will teach you new things about the way you think and feel, and how to recognize those feelings inside your body.



the stars in the sky, your emotions can get bigger and smaller.



So buckle up and get ready to explore this workbook. You can choose to write, color or sketch. You can keep your answers to yourself—or share them with others.

WE WISH YOU A JOURNEY FULL OF DISCOVERY AS YOU EXPLORE YOUR INNER SPACE IN OUTER SPACE!





Draw a picture of yourself.








MY FRIENDS

Write or draw about your friends and other people you love.

Don't forget to pack: -toothbrush -socks

WHAT MAKES ME UNICOLES







THE FEELINGS THAT I FEEL


























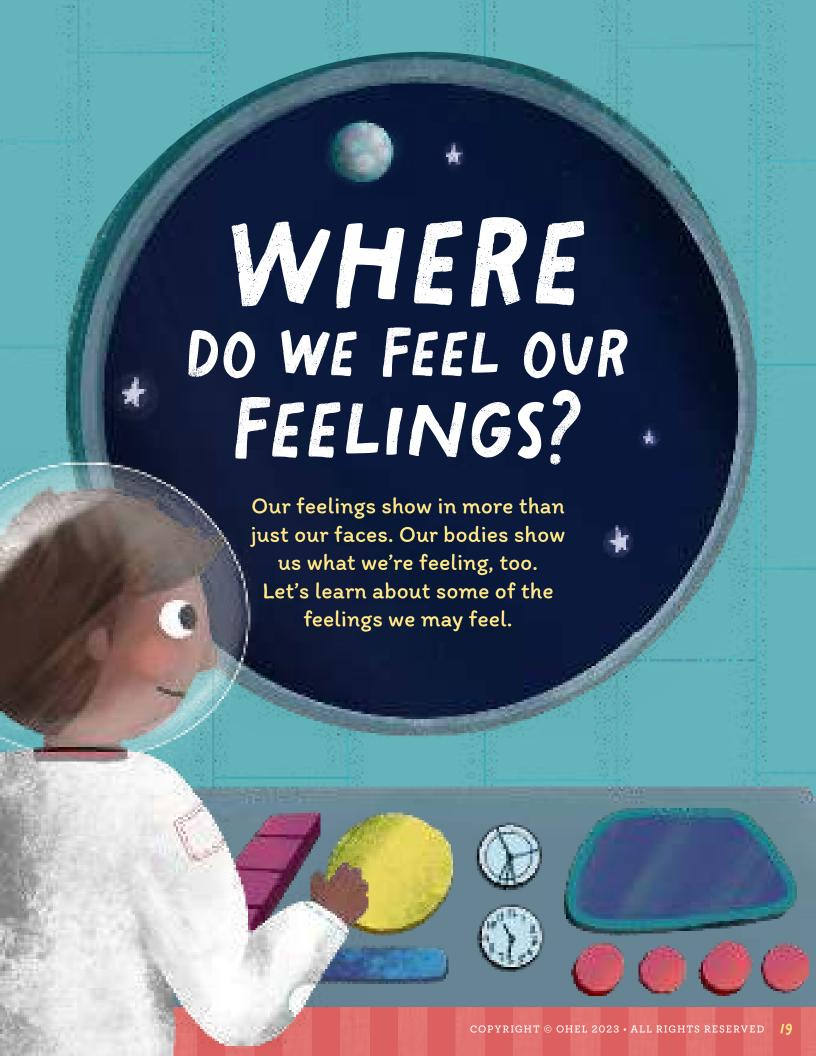
STRONG FEELINGS SOMETIMES.

STRONG FEELINGS
COME AND GO.

BIGGER.

THEY GET SMALLER.

IT IS OK TO HAVE STRONG FEELINGS.



HAPPY


Draw or write about a time you felt happy.

When I am happy, this is what I think:



THESE ARE SOME OF THE WAYS A BODY FEELS HAPPY.

Circle the ways that your body feels happy.



SAD

Draw or write about a time you felt sad.

When I am sad, this is what I think:



THESE ARE SOME OF THE WAYS A BODY FEELS SAD.

Circle the ways that your body feels sad.



ANGRY


Draw or write about a time you felt angry.

When I am angry, this is what I think:



THESE ARE SOME OF THE WAYS A BODY FEELS ANGRY.

Circle the ways that <u>your</u> body feels angry.



MORRIED


Draw or write about a time you felt worried.

When I am worried, this is what I think:



THESE ARE SOME OF THE WAYS A BODY FEELS WORRIED.

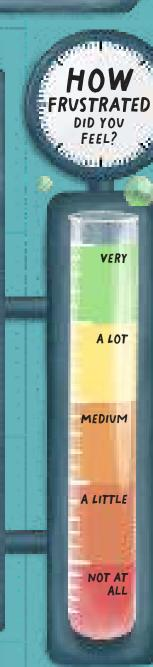
Circle the ways that your body feels worried.



FRUSTRATED

Draw or write about a time you felt frustrated.

When I am frustrated, this is what I think:



THESE ARE SOME OF THE WAYS A BODY FEELS FRUSTRATED.

Circle the ways that your body feels frustrated.

Raised hands

Clenched teeth

Hard to hear what others say

> Skin -feels hot

Tight muscles

Stomping feet

Head hurts

Clenched fists

Grunting noises

Flexing muscles

Draw or write other ways that your body feels frustrated.

EXCITED!

Draw or write about a time you felt excited.

When I am excited, this is what I think:



THESE ARE SOME OF THE WAYS A BODY FEELS EXCITED.

Circle the ways that your body feels excited.



Full of energy

Jumpy feet

Draw or write other ways that your body feels excited.

CALM

Draw or write about a time you felt calm.

When I am calm, this is what I think:



THESE ARE SOME OF THE WAYS A BODY FEELS CALM.

Circle the ways that your body feels calm.

Listening ears

Looking eyes

> Relaxed muscles

Peaceful

Feel ground beneath your feet

Deep breath

Still hands and feet

Relaxed belly

Draw or write other ways that your body feels calm.

SOMETIMES, YOU CAN FEEL MORE THAN ONE FEELING AT THE SAME TIME.



COING TO YOUR FIRST SLEEPOLER


PERFORMING ON STAGE





SHARING TOYS WITH A FRIEND

HOW DO YOU THINK YOU WOULD FEEL IN EACH OF THESE SITUATIONS?



CAN YOU TELL HOW I FEEL?

Connect a line from the feeling to the body reaction.

HAPPY

SAD

ANGRY

WORRIED

FRUSTRATED

EXCITED

CALM



IF WE WANT TO FEEL BETTER, THERE ARE MANY THINGS WE CAN DO TO HELP OURSELVES.



I CAN CONNECT

I CAN CREATE I CAN MOVE

I CAN ENTERTAIN MYSELF

I CAN GIVE

I CAN USE MY SENSES

I CAN FIND TIME

I CAN SAY TO MYSELF





TALK WILL WOM OR DAD



SEND A TEXT OR EMAIL





Draw or write the ways that <u>you</u> like to connect.













PLAY A MUSICAL INSTRUMENT

Draw or write the ways that <u>you</u> like to create.

WHAT ELSE ?! CAN YOU DO!





GO FOR A WALK













Draw or write the ways that <u>you</u> like to move.















WATCH A SHOW

Draw or write the ways that you like to entertain yourself.











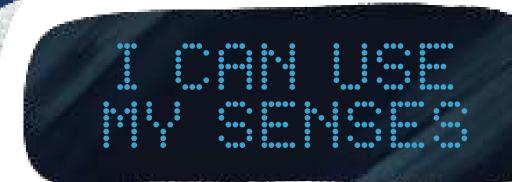
DO SOMETHING NICE FOR A FRIEND





Draw or write the ways that you like to give.

WHAT ELSE ?! CAN YOU OO!













BATH





EAT A CRUNCHY SNACK

Draw or write the ways that <u>you</u> like to use your senses.





READ A BOOK






LOOK AT PHOTOS





WRITE IN MY DIARY OR JOURNAL






TAKE A DEEP BREATH

Draw or write the ways that <u>you</u> like to find quiet time.

WHAT ELSE ?! CAN YOU DO!

ത്തു



I'M OKAY.

THIS IS HARD BUT I AM STRONG.



I CAN ASK FOR HELP.

NOTHING IS PERMANENT.
THIS WILL PASS.

Draw or write the things that <u>you</u> like to say to yourself.

WHAT ELSE?

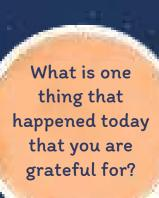
I CAN SHARE MY FEELINGS

Write or draw with whom you can share your feelings.



I AM THANKFUL FOR...

Write or draw about a person, place or thing you are thankful for.



HOWI HELP OTHERS

There are many ways you can use your talents to help others in your family, school and community. Write or draw how you can help.







HOW DO I FEEL TODAY?

SUNDAY

Today, I am feeling...















MONDAY

Today, I am feeling...









TUESDAY

Today, I am feeling...











WEDNESDAY

Today, I am feeling...















THURSDAY

Today, I am feeling...













FRIDAY

Today, I am feeling...









SATURDAY

Today, I am feeling...















LOOKING FORMARD

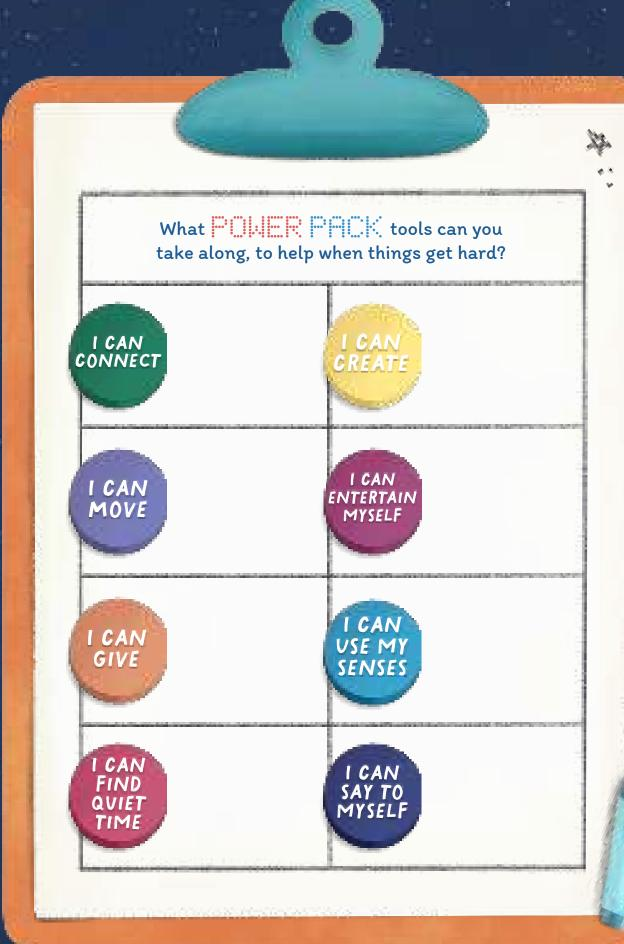




PACKING UP

As you journey through life, you might encounter some challenges along the way, but don't worry—with your superpower of resilience, you'll be able to face them head-on and explore the universe like a true space explorer!

> What are two things you learned from this book that could help you on this journey?



This workbook will take you on a journey through a galaxy of emotions!

Are you ready to blast off on a mission that will teach you about resilience and help you become a more confident space explorer?





